

Cambridge IGCSE[™]

		1 hour 45 minutes		
Paper 3 (Core)October/November 2020				
CAMBRIDGE INTERNATIONAL MATHEMATICS 0607/32				
CENTRE NUMBER		CANDIDATE NUMBER		
CANDIDATE NAME				

You must answer on the question paper.

You will need: Geometrical instruments

INSTRUCTIONS

- Answer **all** questions.
- Use a black or dark blue pen. You may use an HB pencil for any diagrams or graphs.
- Write your name, centre number and candidate number in the boxes at the top of the page.
- Write your answer to each question in the space provided.
- Do **not** use an erasable pen or correction fluid.
- Do **not** write on any bar codes.
- You should use a graphic display calculator where appropriate.
- You may use tracing paper.
- You must show all necessary working clearly and you will be given marks for correct methods, including sketches, even if your answer is incorrect.
- Give non-exact numerical answers correct to 3 significant figures, or 1 decimal place for angles in degrees, unless a different level of accuracy is specified in the question.
- For π , use your calculator value.

INFORMATION

- The total mark for this paper is 96.
- The number of marks for each question or part question is shown in brackets [].

Formula List

Area, A , of triangle, base b , height h .	$A = \frac{1}{2}bh$
Area, A, of circle, radius r.	$A = \pi r^2$
Circumference, C, of circle, radius r.	$C = 2\pi r$
Curved surface area, A , of cylinder of radius r , height h .	$A=2\pi rh$
Curved surface area, A , of cone of radius r , sloping edge l .	$A = \pi r l$
Curved surface area, A , of sphere of radius r .	$A=4\pi r^2$
Volume, V , of prism, cross-sectional area A , length l .	V = Al
Volume, V , of pyramid, base area A , height h .	$V = \frac{1}{3}Ah$
Volume, V , of cylinder of radius r , height h .	$V = \pi r^2 h$
Volume, V , of cone of radius r , height h .	$V = \frac{1}{3}\pi r^2 h$
Volume, V , of sphere of radius r .	$V = \frac{4}{3}\pi r^3$

3

Answer **all** the questions.

Ben was born on 25th March, 1936.	
(a) Write the number 1936 in words.	
(b) Work out how old Ben is on the 25th March, 2020.	[1]
(c) Work out the year of Ben's 99th birthday.	[1]
(d) Find $\sqrt{1936}$.	[1]
(e) Write down 1936	[1]
(i) correct to the nearest 10,(ii) correct to 2 significant figures,	[1]
(iii) in standard form.	[1]
(f) Write down a multiple of 1936.	[1]
	[1]

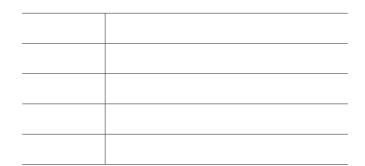
2 The number of seconds that it took each of 15 students to run 200 metres is shown below.

32	35	29	41	41
39	51	57	45	62
42	53	38	43	60

(a) Work out the mean.

.....s [1]

(b) Complete the stem-and-leaf diagram to show this information.



.....s [1]

.....s [1]

.....s [1]

(c) Find

(i) the range,

(ii) the mode,

(iii) the median,

(iv) the interquartile range.

.....s [2]

A supermarket sells saving stamps for \$0.10 each.

5

- 4 (a) Petra has a birthday party. The party starts at 1930 and ends at 2345.
 - (i) Find how long the party lasts.

..... hours minutes [1]

(ii) The cost of hiring a band for the party is a total of \$150. The cost of hiring a hall is \$50 per hour. Petra hires the hall for 6 hours.

Find the **total** cost of hiring the hall and the band.

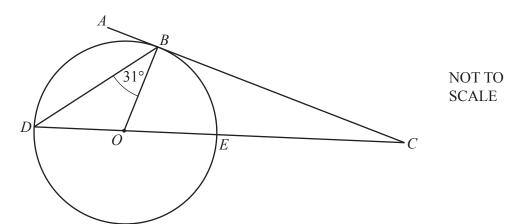
(b) Petra received \$650 for her birthday.

(i) She invests half of this in a bank at a rate of 3.1% per year compound interest.

Work out the value of her investment at the end of 3 years.

(ii) Petra invests the other **half** of her birthday money in a different bank at a rate of 3.5% per year simple interest.

Work out the value of this investment at the end of 3 years.



The diagram shows a circle, centre *O*. The straight line *ABC* touches the circle at *B*. *DOEC* is a straight line, *D* and *E* lie on the circumference and angle $OBD = 31^{\circ}$.

(a) Using the letters in the diagram, write down

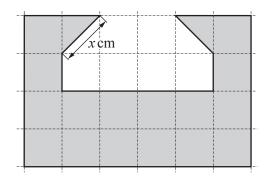
(i)	the diameter,		[1]
(ii)	a radius,		[1]
(iii)	a chord,		[1]
(iv)	the tangent.		[1]
(b) Find	1		
(i)	angle OBC,		
		Angle <i>OBC</i> =	[1]
(ii)	angle ABD,		
		Angle <i>ABD</i> =	[1]
(iii)	angle BOD,		
		Angle <i>BOD</i> =	[2]
(iv)	angle BCO.		
		Angle <i>BCO</i> =	[2]

[Turn over

© UCLES 2020

5

6 (a) The diagram shows a shape drawn on a 1 cm^2 grid.



(i) Use Pythagoras' theorem to calculate the value of *x*.

(ii) Work out the perimeter of the shape.

..... cm [1]

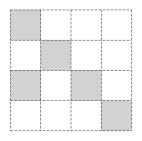
(U)

 	 ,	
1		
i	i i	
 ł	 	
1	1	
 i	 i	
1		
i	i i	
 	 /	
	i i	
1	I I I	
	i i	

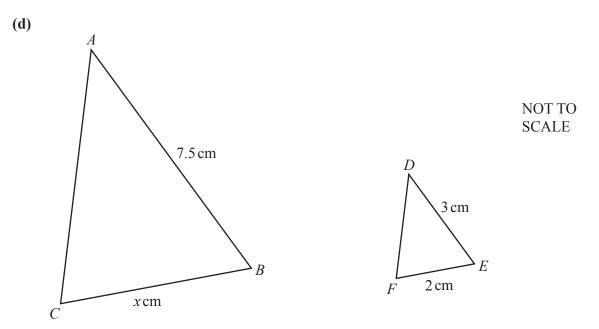
Shade one small square so that the diagram has line symmetry. [1]

https://xtremepape.rs/

(c)



Shade one small square so that the diagram has rotational symmetry of order 2.



ABC and DEF are similar triangles.

Find the value of *x*.

[1]

7 One day, Mr Amir made a note of the number of employees who were on time for work and the number who were late for work.

He asked each employee if they ate breakfast or not.

The information is shown in the table.

	Number who ate breakfast	Number who did not eat breakfast	Total
Number who were on time for work	12	а	17
Number who were late for work	2	С	b
Total	14	6	20

(a) Work out the value of each of *a*, *b* and *c*.

<i>a</i> =	
<i>b</i> =	
<i>c</i> =	 [3]

(b) An employee is chosen at random.

Find the probability that this employee

(i) was on time,

......[1]

(ii) did not eat breakfast,

......[1]

(iii) ate breakfast and was late for work.

8 $U = {F, R, A, C, T, I, O, N}$

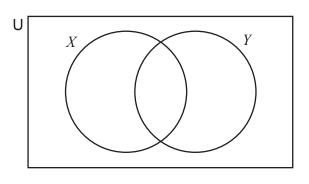
 $X = \{\mathsf{R}, \mathsf{A}, \mathsf{T}, \mathsf{I}, \mathsf{O}\}$

 $Y = \{F, A, C, T\}$

(a) Write down the elements in $X \cap Y$.

......[1]

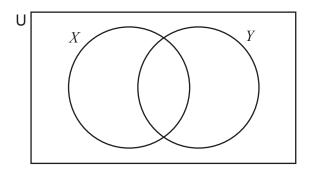
(b) Complete the Venn diagram.



[2]

(c) Find $n(X \cup Y)'$.

-[1]
- (d) On the Venn diagram below, shade the region $X' \cup Y$.



[1]

(ii) Find x when f(x) = 17.

 $x = \dots$ or $x = \dots$ [3]

(b) Solve.

(i) 7x - 14 = 14

(ii) 5x - 3 = 3x + 7

(c) Expand. 3x(x-4)

.....[2]

(d) Simplify fully.

$$\frac{18r^8}{6r^2}$$

(e) (i)
$$3^6 \times 3^m = 3^{18}$$

Find the value of *m*.

$$m =$$
 [1]

(ii) $\frac{8^n}{8^3} = 8^2$

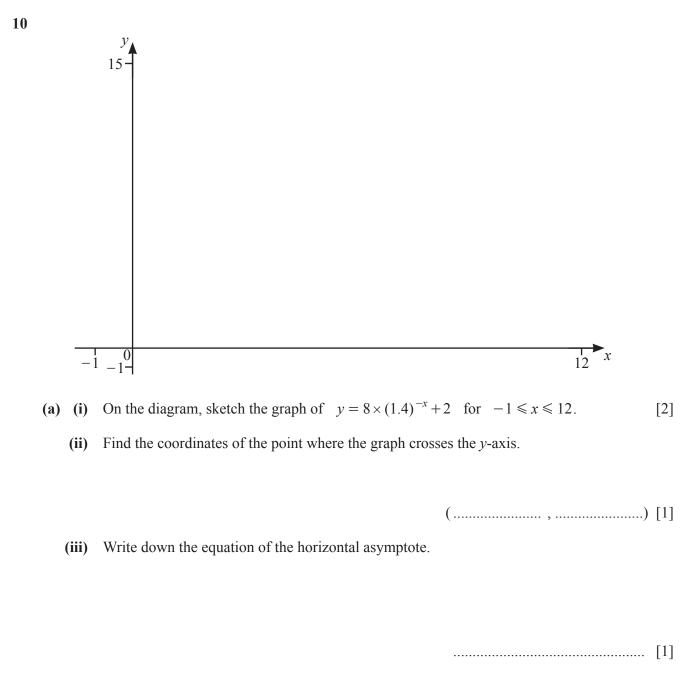
 $n = \dots$ [1]

(f) Solve the simultaneous equations. You must show all your working.

$$2x + 4y = 22$$
$$2x - 3y = 15$$

x =

y = [2]



14

(b) On the same diagram, sketch the graph of y = x + 3.

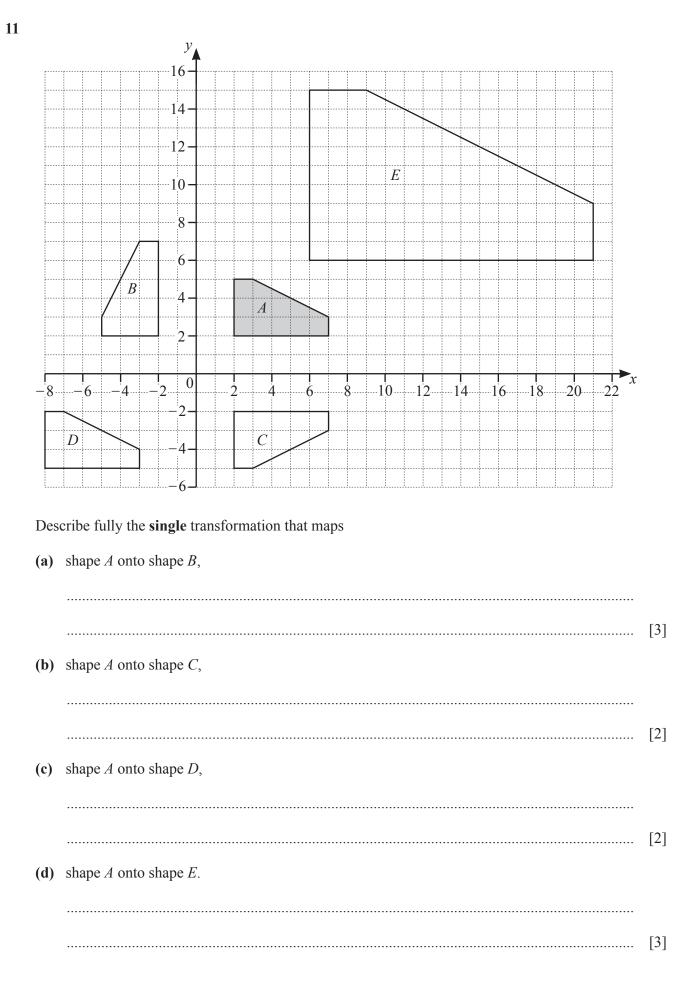
(c) Find the coordinates of the point of intersection of the graphs of

 $y = 8 \times (1.4)^{-x} + 2$ and y = x + 3.

(.....) [2]

[2]

https://xtremepape.rs/



https://xtremepape.rs/

BLANK PAGE

16

Permission to reproduce items where third-party owned material protected by copyright is included has been sought and cleared where possible. Every reasonable effort has been made by the publisher (UCLES) to trace copyright holders, but if any items requiring clearance have unwittingly been included, the publisher will be pleased to make amends at the earliest possible opportunity.

To avoid the issue of disclosure of answer-related information to candidates, all copyright acknowledgements are reproduced online in the Cambridge Assessment International Education Copyright Acknowledgements Booklet. This is produced for each series of examinations and is freely available to download at www.cambridgeinternational.org after the live examination series.

Cambridge Assessment International Education is part of the Cambridge Assessment Group. Cambridge Assessment is the brand name of the University of Cambridge Local Examinations Syndicate (UCLES), which itself is a department of the University of Cambridge.

© UCLES 2020